Purpose

Create User Account

Log In

Click Reservation Button

Select Day

Select Time

Enter All Players

Save your Reservation

Confirm your Reservation

Edit/Cancel your Reservation

Change your User Account Information

Problems

PURPOSE

- This presentation will show you:
 - How to create your User Account
 - Log into the Reservation System and create a reservation
 - Enter ALL your players
 - Save the Reservation
 - Confirm that you did it right
 - Edit a reservation
 - Get help if you have questions

Purpose

Create User Account

Log In

Click Reservation

Button

Select Day

Select Time

Enter All Players

Save your Reservation

Confirm your Reservation

Edit/Cancel your Reservation

Change your User Account Information

Problems

Create your User Account

When creating your User Account:

Enter your First Name: Mario
Add your House Number to your Last Name: Silva – 9999

Click here: <u>"New User"</u> if you want to create your account now. The link will take you to the reservation system to create your account. When you are

done, close that window and come back here.

A sample of what you will see when creating your account

		Bee Co
Please fill out the information for Villages Bocce Club.	in below to obtain access to YourCourts. As soon	n as you submit your request, you'll receive an email containing your login info
	(e)	2
	About You	Contact Information
First Name *		
Enter your first name	Mario	
Last Name *		
Enter your last name	Silva - 9999	
Email *		
Lillan		

Purpose

Create User Account

Log In

Click Reservation Button

Select Day

Select Time

Enter All Players

Save your Reservation

Confirm your Reservation

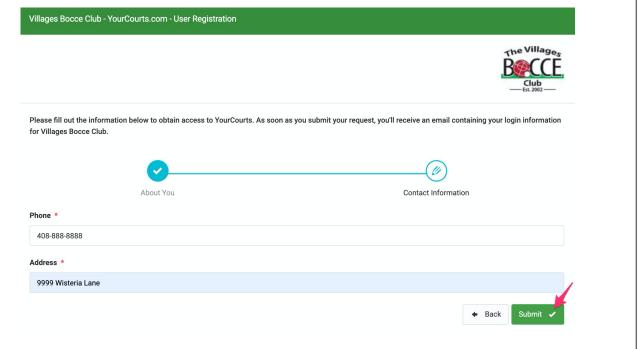
Edit/Cancel your Reservation

Change your User Account Information

Problems

Get your User Account

A sample of the user account set up screen and where you click to finish creating your account.



Purpose

Create User Account

Log In

Click Reservation Button

Select Day

Select Time

Enter All Players

Save your Reservation

Confirm your Reservation

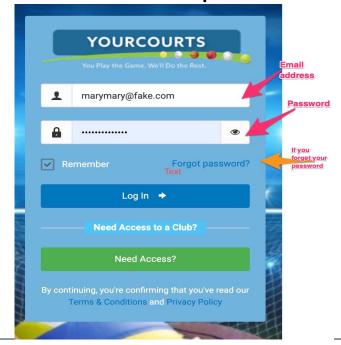
Edit/Cancel your Reservation

Change your User Account Information

Problems

Log In

Use the email address you used to create your account. Initial password = villager



Purpose

Create User Account

Log In

Click Reservation Button

Select Day

Select Time

Enter All Players

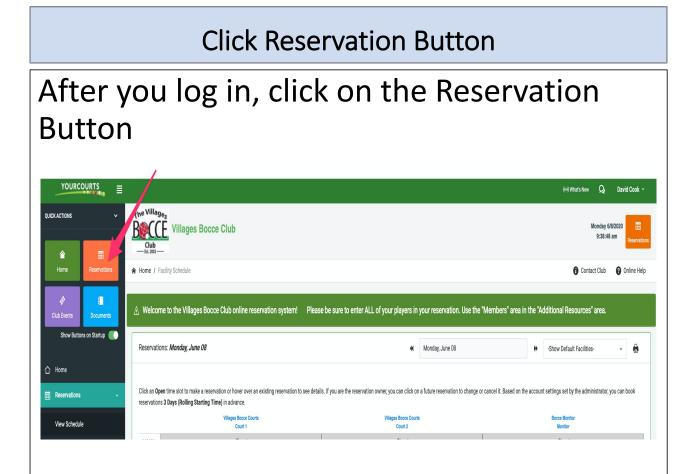
Save your Reservation

Confirm your Reservation

Edit/Cancel your Reservation

Change your User Account Information

Problems



Purpose

Create User Account

Log In

Click Reservation Button

Select Day

Select Time

Enter All Players

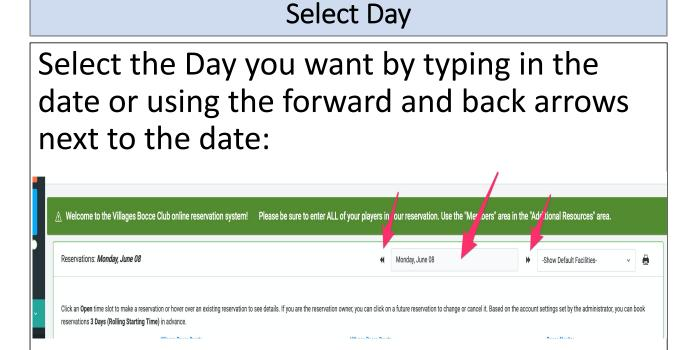
Save your Reservation

Confirm your Reservation

Edit/Cancel your Reservation

Change your User Account Information

Problems



Purpose

Create User Account

Log In

Click Reservation Button

Select Day

Select Time

Enter All Players

Save your Reservation

Confirm your Reservation

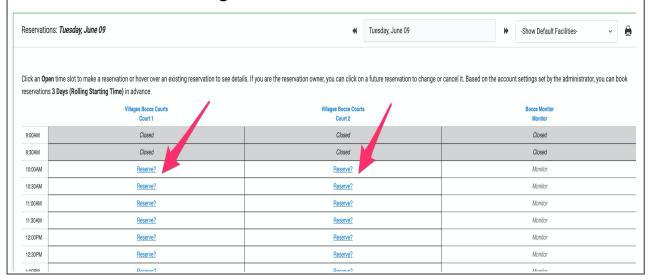
Edit/Cancel your Reservation

Change your User Account Information

Problems

Select Time

- Select the time you want to play and click on the Reserve? Link. Fill in all the information.
- You can only make a reservation up to three days in advance.
- Only one reservation time per day.
- The Bocce Club will assign a court monitor



Purpose

Create User Account

Log In

Click Reservation Button

Select Day

Select Time

Enter All Players

Save your Reservation

Confirm your Reservation

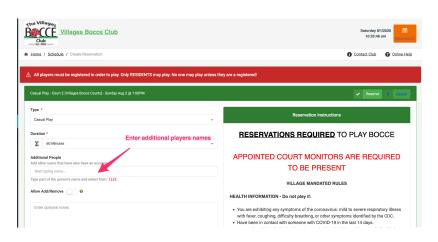
Edit/Cancel your Reservation

Change your User Account Information

Problems

Enter All Players

- Mandatory Enter all players for that time slot.
 - Your name is automatically entered.
 - Type in the other players in the "Additional Players"
 - All players must already have their own User Account
 - If you don't know all your players at the time you make the reservation, please "Edit" your reservation to add them later



Purpose

Create User Account

Log In

Click Reservation Button

Select Day

Select Time

Enter All Players

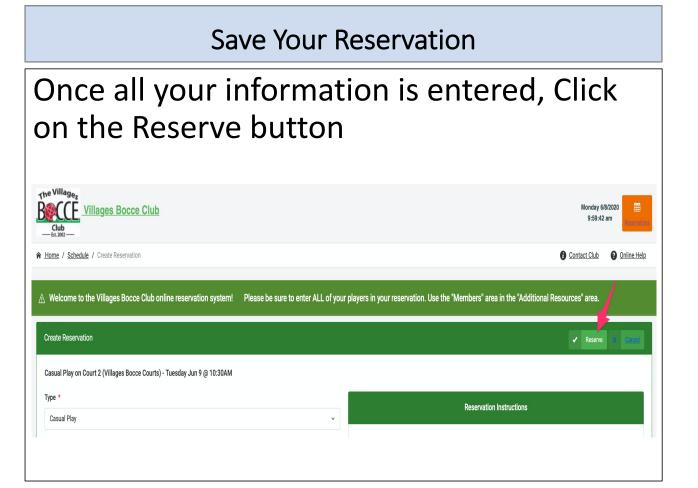
Save your Reservation

Confirm your Reservation

Edit/Cancel your Reservation

Change your User Account Information

Problems



Purpose

Create User Account

Log In

Click Reservation Button

Select Day

Select Time

Enter All Players

Save your Reservation

Confirm your Reservation

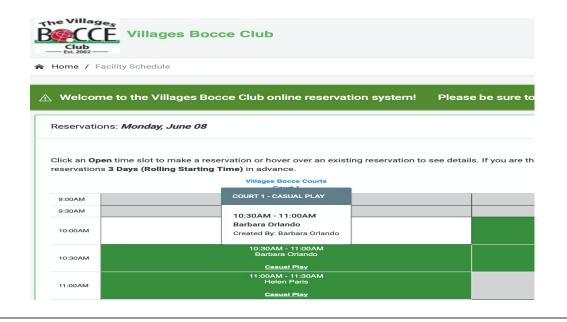
Edit/Cancel your Reservation

Change your User Account Information

Problems

Confirm Your Reservation

- Click on the "Reservation" button, go to the date of your reservation, and confirm your reservation is now there.
- Hover or click your cursor on your reservation to see the details



Purpose

Create User Account

Log In

Click Reservation Button

Select Day

Select Time

Enter All Players

Save your Reservation

Confirm your Reservation

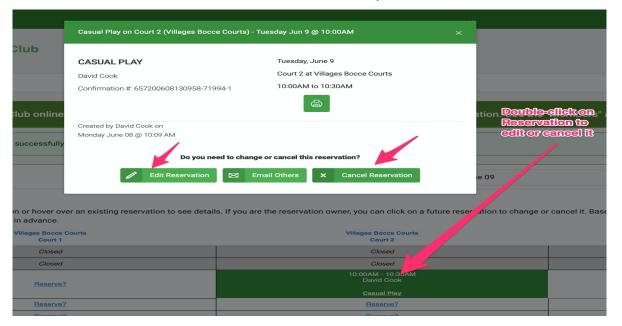
Edit/Cancel your Reservation

Change your User Account Information

Problems

Edit Your Reservation

- To modify/edit or cancel your reservation just double click on your entry
- You can't edit a reservation that is in the past



Purpose

Create User Account

Log In

Click Reservation Button

Select Day

Select Time

Enter All Players

Save your Reservation

Confirm your Reservation

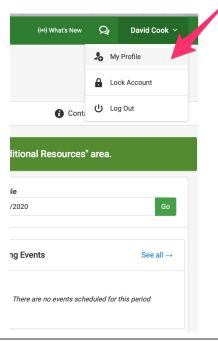
Edit/Cancel your Reservation

Change your User Account Information

Problems

Change your User Account Information

To change your email, phone #, address, etc. Click on your name at the top right of screen



Purpose

Create User Account

Log In

Click Reservation

Select Day

Select Time

Enter All Players

Save your Reservation

Confirm your Reservation

Edit/Cancel your Reservation

Change your User Account Information

Problems

Problems

If you have problems, please read the online documentation first. If stuck, then send an email to: bocce-help@googlegroups.com

Include your:

- Name
- Email address
- Your computer type (Windows, Mac, iPad, iPhone, or Android device)
- Description of the problem